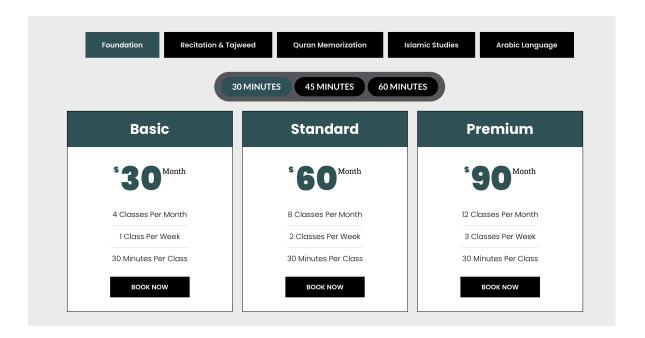
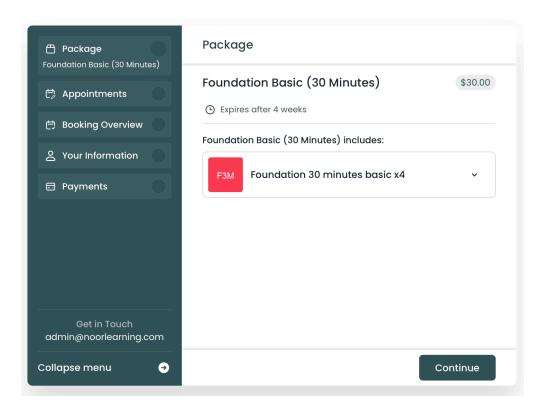
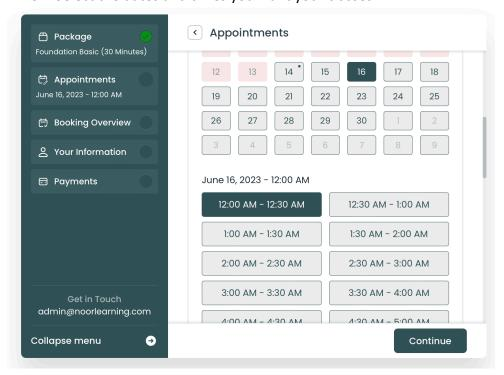
- 1. Choose the course you want to study
 - a. You can choose
 - i. Foundation which is a beginner course focusing on Arabic alphabet.
 - ii. Recitation & Tajweed
 - iii. Qur'an memorization
 - iv. Islamic studies
 - v. Arabic language
- 2. Choose the packgage
 - a. You can choose 4, 8 or 12 classes per month.
 - b. You can choose 30, 45 or 60 minutes classes.



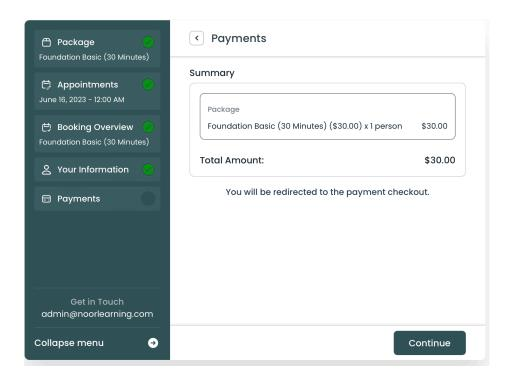
- 3. You will be redirected to the next screen
- 4. Choose your teacher. You can also leave it blank, and we can allocate teacher for you.



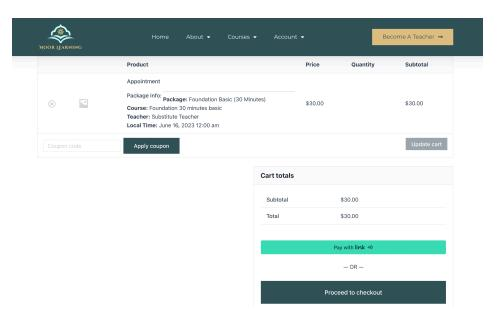
5. Select the dates and times you want your classes.



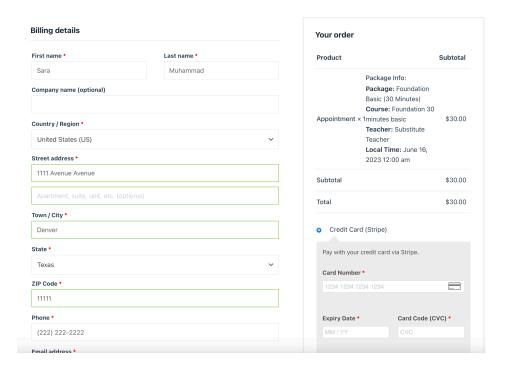
6. Overview



7. Payment page, proceed to checkout



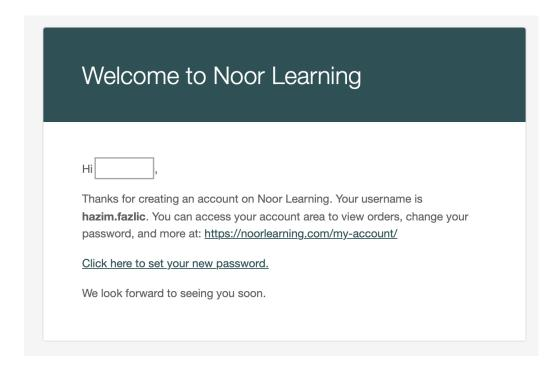
8. Enter your address and payment details.



9. Once the payment has been accepted, you will receive three emails from us, confirming your purchase and your account been created.



10. Through one of the emails, you will be able access your account set your password.



11. On your account dashboard you will see your appointments and zoom link. At the time of your appointment you should join the zoom meeting and have a class with your teacher.

